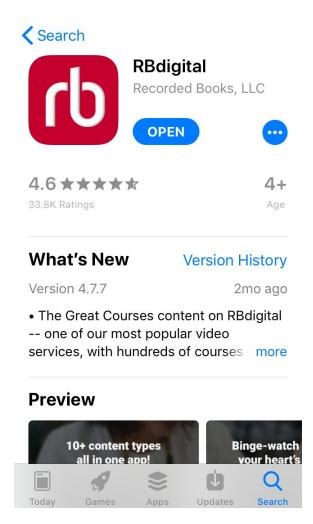
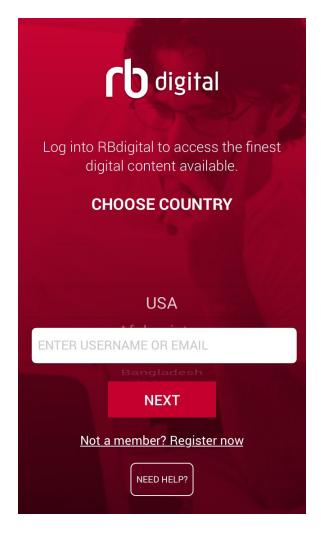
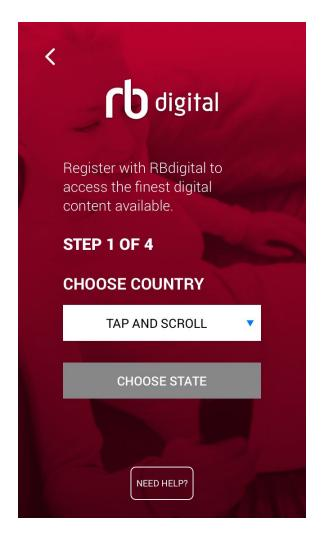
The RBdigital app lets you enjoy your library's digital media anywhere. First, **download the RBdigital app** from your device's digital app store.



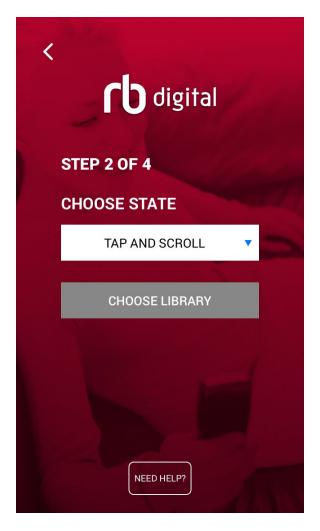
When you first open the app, tap Not a member? Register now.



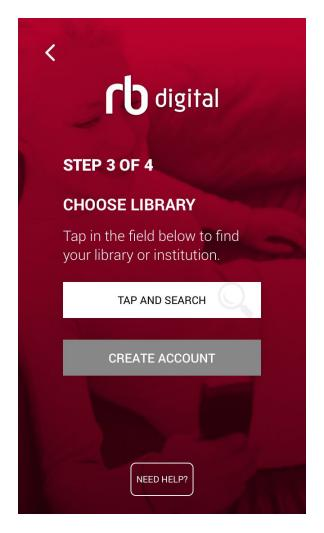
**Tap the Choose Country dropdown menu**, **select your country**, and then **tap Choose State**.



**Tap the Choose State dropdown menu**, **select your state**, and then **tap Choose Library**.



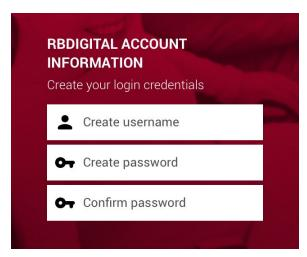
Tap the Choose Library dropdown menu, select or search for your library, and then tap Create Account.



On the page that opens, enter your library card information,...



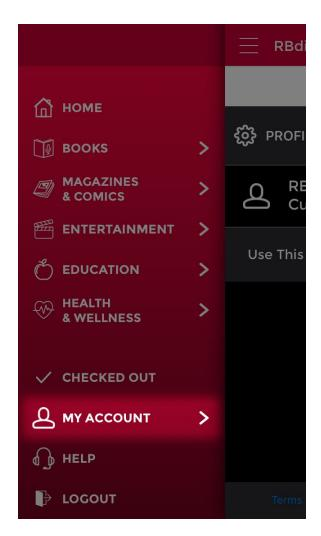
## Create a username and password,...



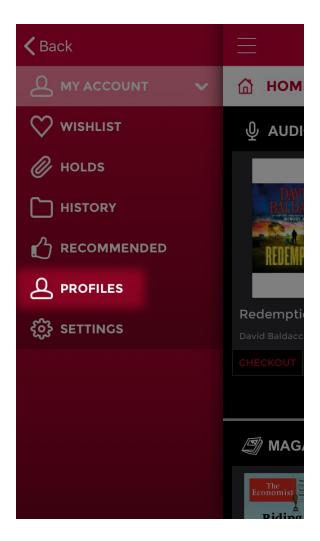
And **enter your personal information.** Once you're finished, **click Register.** 

	PERSONAL INFORMATION Inter your personal information
	Enter first name
	Enter last name
	© Enter email
	© Confirm email
	Parter postal code
(	I accept the Terms of Service and Privacy Policy
	REGISTER
	NEED HELP?

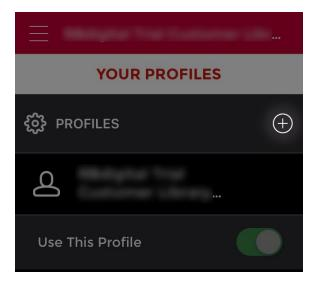
With that, you are now able to enjoy RBdigital. If you want to have more than one account on the same device, such as one for you and another for a family member, **tap the menu icon**, **tap My Account**,...



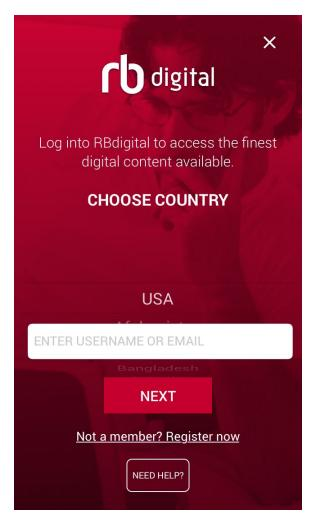
And select Profiles.



## Tap the + button.



Go through the same process as before but with the information for your next account.



To switch between accounts, **tap the menu icon**, **select Your Profiles**, and select **the account** you'd like to use.

